128 Venesta Specialist ranges Leisure 129

# We know sports and leisure.

We're passionate about raising the bar for sports and leisure centre washrooms. Your need for practicality in both wet and dry environments has prompted us to create a versatile range of safe, durable and innovative solutions, whatever your budget.



# **Lockers and benches**

For over 40 years, we've been designing and manufacturing lockers and benches for leisure centres and education environments. So whatever environment you're working in, you can rely on our stylish and flexible, tried and tested locker and bench solutions to seamlessly fit and perfectly enhance your space.





131 Venesta







### Main image

Active Lockers, Model 3.

- **01** Internal coat hook.
- 02 13mm SGL doors with integrated hinge design and SGL internal shelf.
- **03** SGL pocket benching.
- **04** SGL bench coat hook.
- **05** Cam lock.
- **06** Coin return lock.
- **07** Digi lock.
- 08 Coin retain lock.
- **09** RFID lock.
- 10 Hasp lock.

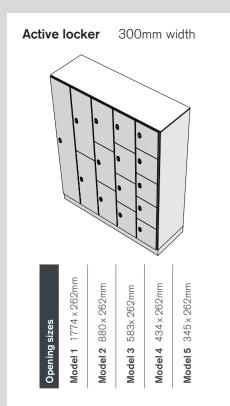
See p132-133 for locker and bench technical specifications.

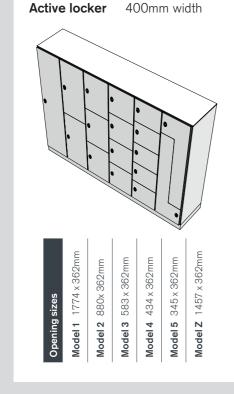


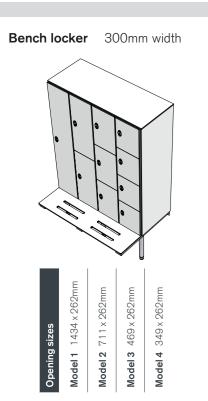
Specialist ranges

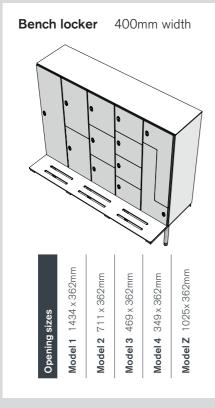
# **Technical** Specifying lockers and benches

# Lockers









### Overall height

1913mm Active lockers Bench lockers 1473mm from bench level

### Widths

300mm (not applicable to Model Z)

### **Depths**

830mm (including bench)

### Active lockers key features

- Available in 34 laminate colours
- · Robust and hardwearing
- Practical in design and functionality
- High impact resistance
- Totally impervious to water

### Door performance

High impact resistant 13mm thick Solid Grade Laminate (SGL) doors with 3mm radius corners.

### Body performance

Robust, hardwearing and waterproof 3mm SGL carcass in Cloud.

### **Dividers**

Hygienic, easy to clean 13mm thick SGL horizontal shelves in Cloud or Shadow.

### Hinge

Rolled stainless steel self-closing hinge.

### Ventilation

3mm space between doors and frame allows air to circulate.

### Locks

- · Coin retain
- Coin return
- Cylinder/cam lock Hasp lock

### Accessories

- · Laser cut numbers for locker doors
- · Nylon coat hooks as standard with Model 1, Model 2 and Model Z lockers
- · Nylon coat hooks as standard with Model 1 and Model Z bench lockers
- · Corresponding wristband in red or blue

Venesta recommends that the lockers are installed on a raised concrete base in wet areas. Alternatively, the lockers can be mounted on a powder coated cantilevered bench. Please contact our sales team for

# **Benches**

Our benches have been designed to provide strength, safety and flexibility. Available in 2 materials (13mm SGL and 32mm hardwood) and in five profiles. Each benching solution has Light Grey (RAL9006) powder coated steel or stainless steel\* tubular framework.

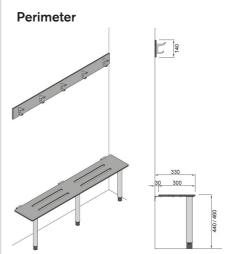
Box section construction is tubular with adjustable feet and hidden fixings.

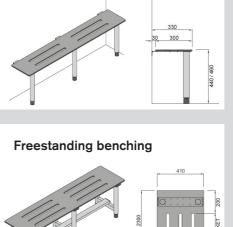
These bench systems are ideal for any of our washroom or cubicle systems, in both wet and dry environments.

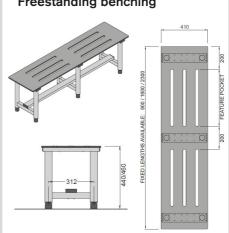
\*Contact our friendly sales team on 01474 353333 for details on prices and lead times.

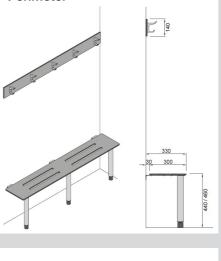
Perimeter cantilever benching

# Perimeter









## protected Light Grey powder coated steel or stainless steel\* tubular frame. Wall mounted coat hooks 13mm SGL or 20mm hardwood coat rails in beech, with satin anodised aluminium coat hooks. \*Contact our friendly sales team on 01474 353333 for details on prices and lead times.

Benching key features

tubular framework

Perimeter benching

Locker benching

Dimensions

Freestanding benching

440 or 460mm bench height.

Perimeter cantilever benching

Hardwearing SGL and hardwood

• Ideal for wet and dry environments

Optional shoe rack detail available

Optional cubicle anti-peep rail detail

available to complement coat hooks

Island benching with integral coat hooks

· Available in five profiles, each with tested

benching options available

 Designed for high level use Adjustable feet to suit uneven floors

